
MORNSUN®

EMC Filter



FEATURES

- Designed to meet IEC/EN61000-4 and CISPR32/EN55032 standards
- Meets EN50155 requirements for railway applications
- Input reverse voltage protection
- High efficiency up to 98%
- Flexible mounting options include direct PCB mounting, chassis or Din-Rail mounting with screw terminals

These filter modules are extremely useful in noise-sensitive analog circuit applications. FC-CxxD filters connected on the input side of DC/DC converters can ensure system compliance with EMC requirements according to EN50155 railway standard. MORNSUN' s DC/DC railway converter module rated up to 20W can be used with the FC-CXXD filters as long as the DC-DC converters input voltage does not exceed the FC-CXXD' s maximum voltage rating.

Selection Guide					
Model	Input Voltage Range (VDC)	Max. output power(W)			
FC-C01D	40-160	10			
FC-CX1D	40-160	30			
FC-C03D	40-160	50			
Note: Add suffix "A2S" for chassis mounting (for example FC-C01DA2S) and suffix "A4S" for DIN-Rail mounting (for example FC-C01DA4S).					

Input Specifications						
Item	Test Conditions		Min.	Тур.	Max.	Unit
Input Voltage	Operating temperature range		40	110	160	VDC
No-load Current	FC-C01D & FC-CX1D	110VDC @ No-load			1	mA
	FC-C03D				3	

Output Specifications							
Item	Test Conditions		Min.	Тур.	Max.	Unit	
Efficiency	FC-C01D	110VDC @10W		98		%	
	FC-CX1D	110VDC @30W		98			
	FC-C03D	110VDC @50W		98			
Max. Output Voltage Limit*	Input voltage less than 175V			165		VDC	
Note: * Continuous operation of t	he filters at their Max. Output V	oltage Limit may cause failu	ires and/or perm	anent damage.			

General Specifications						
Item	Test Conditions	Min.	Тур.	Max.	Unit	
Operating Temperature		-40		+85		
Storage Temperature		-55		+125	°C	
Welding Temperature	Wave soldering welding,10 seconds MAX	+ 255	+ 260	+ 265		

MORNSUN®

MORNSUN GUANGZHOU SCIENCE & TECHNOLOGY CO.,LTD.

EMC Filter



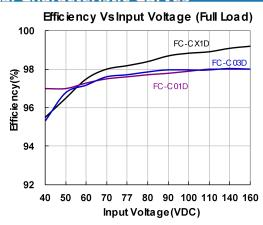


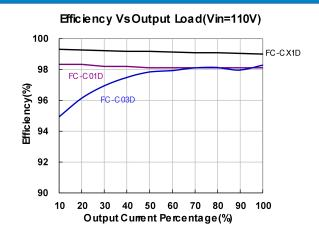
Case Temperature Rise	110VDC @Full load, Ta=25°C	110VDC @Full load, Ta=25°C		+25		
Storage Humidity			5		95	%RH
+Vin - — , -Vin - — , leakago		FC-C03D			2000	
Isolation	current<5mA, with the test time of 1 minute	Others			1500	VAC
MTBF	MIL-HDBK-217F@40°C			1200		K hours
Vibration			IEC61373-Category 1, Grade B			В

Mechanical Specifications						
Case Material	Black plastic; flame-ret	ack plastic; flame-retardant and heat-resistant (UL94-V0)				
		Horizontal package	50.80 × 25.40 × 15.16mm			
	FC-C01D ensions	A2S chassis mounting	76.00 × 31.50 × 23.96mm			
Dimensions		A4S DIN-rail mounting	76.00 × 31.50 × 28.56mm			
Dimensions		Horizontal package	53.80 × 28.80 × 19.00mm			
	FC-CX1D & FC-C03D	A2S chassis mounting	76.00 × 31.50 × 27.80mm			
		A4S DIN-rail mounting	76.00 × 31.50 × 32.40mm			
Woight	FC-C01D	Horizontal package/A2S chassis mounting/A4S	35.0g/55.0g/75.0g(Typ)			
Weight FC-CX1D & FC-C03	FC-CX1D & FC-C03D	DIN-rail mounting	50.0g/70.0g/90.0g(Typ)			

Electrom	agnetic compa	atibility (EMC)					
Emissions	CE	CISPR32/EN55032	150KHz-30MHz Class B (With MORNSUN'	s Module)			
EIIIISSIOIIS	RE	CISPR32/EN55032	30MHz-1GHz Class B (With MORNSUN'	s Module)			
	ESD	IEC/EN61000-4-2, GB/T17626.2	Contact ±6KV/Air ±8KV	perf. Criteria B			
	RS	IEC/EN61000-4-3, GB/T17626.3	10V/m (With MORNSUN's Module)	perf. Criteria A			
Immunity	EFT	IEC/EN61000-4-4, GB/T17626.4	±4KV (5KHz,100KHz)	perf. Criteria B			
illillianity	Surge	IEC/EN61000-4-5, GB/T17626.5 12Ω)	±2KV(1.2μs/50μs 2Ω)/±4KV(1.2μs/50μs	perf. Criteria B			
	CS	IEC/EN61000-4-6, GB/T17626.6	10Vr.m.s (With MORNSUN's Module)	perf. Criteria A			
Note: All EMC	Note: All EMC specifications above are tested using the circuit shown in Typical Application.						

Typical Characteristic Curves





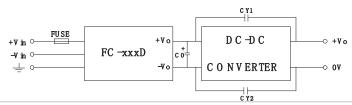
Design Reference

1. Typical application

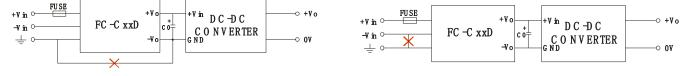
MORNSUN®

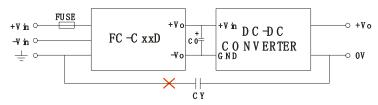
MORNSUN GUANGZHOU SCIENCE & TECHNOLOGY CO.,LTD.

MORNSUN®



Model	Recommended external component values			
FC-C01D&FC-CX1D		100uF/200V electrolytic capacitor		
C0	FC-C03D	200uF/400V electrolytic capacitor		
CY1, CY2	1nF/2000V	1nF/2000V		
FUSE	The fuse value varies with different power modules and must be selected in accordance with the specified input			
FUSE	current of the corresponding power converter, but not exceeding the filter specifications.			

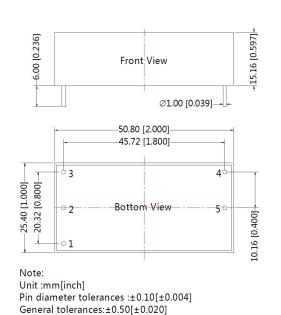


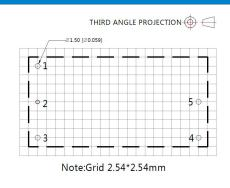


Note: Connections marked with X interfere with this filter modules performance and should therefore not be used

2. For additional information please refer to the application notes on www.mornsun-power.com

FC-C01D Dimensions





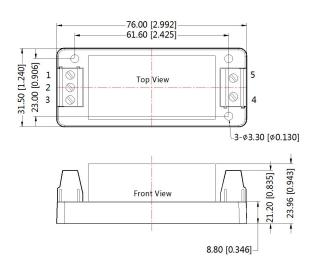
Pin-Out					
Pin	1	2	3	4	5
Function		-Vin	+Vin	+Vo	-Vo

MORNSUN®



FC-C01DA2S Dimensions





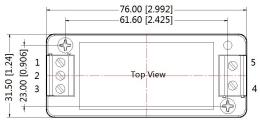
Pin-Out					
Pin	1	2	3	4	5
Function	+	-Vin	+Vin	+Vo	-Vo

Note: Unit: mm[inch] Wire range: 24-12 AWG Tightening torque: Max 0.4 N·m General tolerances: ±0.50[±0.020]

FC-C01DA4S Dimensions

THIRD ANGLE PROJECTION (





Fro	ont View		016]+ 0.000 0.039]
Tormonnechos(→ + \)			22.20 [C -25.80 [1. 28.56±7 [1.124±6]
	Fre	Front View	Front View

9.80 [0.386]

Pin-Out					
Pin	1	2	3	4	5
Function	÷	-Vin	+Vin	+Vo	-Vo

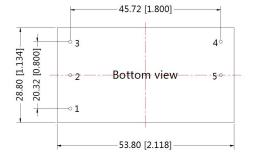
Note: Unit: mm[inch] Wire range: 24-12 AWG Tightening torque: Max 0.4 N·m Installed on DIN RAIL TS35

General tolerances: ±0.50[±0.020]

MORNSUN®

FC-CX1D&FC-C03D Dimensions



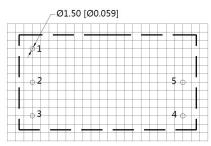


Note:

Unit:mm[inch]

Pin diameter tolerances :±0.10[±0.004] General tolerances: $\pm 0.50[\pm 0.020]$

THIRD ANGLE PROJECTION



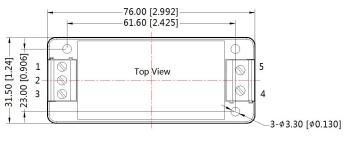
Note: Grid 2.54*2.54mm

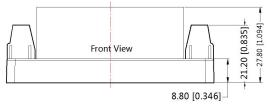
Pin-Out				
Pin	Function			
1				
2	-Vin			
3	+Vin			
4	+Vo			
5	-Vo			

FC-CX1DA2S & FC-C03DA2S Dimensions

THIRD ANGLE PROJECTION 💮 🤇







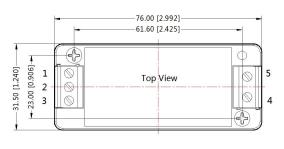
Pin-Out							
Pin	1	2	3	4	5		
Function	-	-Vin	+Vin	+Vo	-Vo		

Note: Unit: mm[inch] Wire range: 24-12 AWG Tightening torque: Max 0.4 N·m General tolerances: $\pm 0.50[\pm 0.020]$

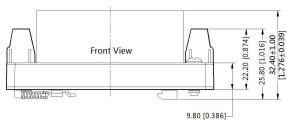


FC-CX1DA4S&FC-C03DA4S Dimensions





Pin-Out							
Pin	1	2	3	4	5		
Function	Ť	-Vin	+Vin	+Vo	-Vo		



Note: Unit: mm[inch] Wire range: 24-12 AWG Tightening torque: Max 0.4 N·m Installed on DIN RAIL TS35 General tolerances: ±0.50[±0.020]

Note:

- 1. For additional information on Product Packaging please refer to www.mornsun-power.com. Packaging bag number: 58220250(FC-C01D), 58220005 (FC-CX1D&FC-C03D), the Packaging bag number of A2S/A4S package: 58220022;
- Unless otherwise specified, parameters in this datasheet were measured under the conditions of Ta=25°C, humidity<75%RH with nominal input voltage and rated output load;
- 3. All index testing methods in this datasheet are based on company corporate standards;
- 4. We can provide product customization service, please contact our technicians directly for specific information;
- 5. Products are related to laws and regulations: see "Features" and "EMC";
- 6. Our products shall be classified according to ISO14001 and related environmental laws and regulations, and shall be handled by qualified units.

Mornsun Guangzhou Science & Technology Co., Ltd.

Address: No. 8 Nanyun 4th Road, Huangpu District, Guangzhou, China

www.mornsun-power.com

MORNSUN®

MORNSUN GUANGZHOU SCIENCE & TECHNOLOGY CO.,LTD.